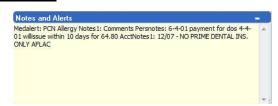


#### **Patient Information:**



- ☑ Patients grouped by responsible party Uses Accounts #
- ☑ First Name
- ✓ Last Name
- ✓ Address 1
- ☑ City
- ✓ State
- ☑ Zip
- ☑ Home Phone Number
- ✓ Work Phone Number
- ☑ Marital Status
- ✓ Birth Date
- ☑ Patient SSN
- Doctor of Record
- ☑ Record Status

#### **Patient Notes:**



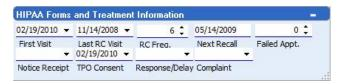
Medical Alerts

## **Financial Information:**



- Account Balances -- Aged accordingly based on patient primary doctor.
- ☑ Send Statement Defaults to Yes
- ☑ Charge Interest Defaults to Yes
- ☑ Send Dunning Defaults to Yes

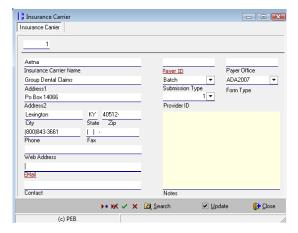
## **HIPAA Forms and Treatment Information:**



- ☑ First Visit Date
- ☑ Last Recall Visit Based on next recall date minus recall frequency
- ☑ Recall Frequency Defaulted to 6
- ✓ Next Recall Date
- ☑ TPO Consent Date (defaults to date of conversion)

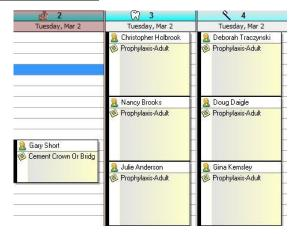


#### Insurance Carrier:



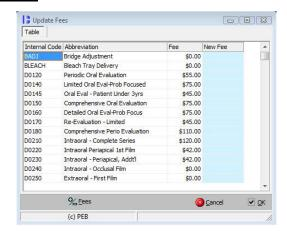
- ✓ Insurance Carrier Name
- ✓ Address 1
- ☑ Address 2
- ☑ City
- ✓ Zip
- ☑ Phone
- ☑ Payer ID Add after conversion
- ☑ Payer Office Defaults to Blank
- ✓ Submission Type Defaults to Batch
- ☑ Form Type current ADA Form
- ✓ Provider ID Defaults to 1

# **Appointment Book:**



- ☑ Practice Appointments will convert to appropriate column
- ✓ Patient Name
- Appointment Date
- ☑ Appointment Time
- ✓ Appointment Length Defaults to 30 minutes unless supplied by office
- ☑ Appointment Notes
- ✓ All Appointments convert default Prophy Code [D1110]. Operative appointments may need to be modified following conversion.

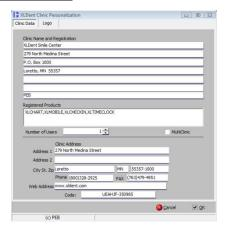
### Fee Table:



- Procedure Codes
  - Active ADA Codes
  - Base Code Abbreviation
- ✓ Primary Fee Schedule

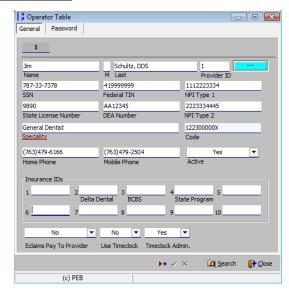


## **Practice Information**



- ☑ Practice Demographic Information
- ✓ Clinic Name
- Clinic Address and Phone
- ✓ Clinic Logo

# **Operator Table:**



- Provider Information for all Doctors and Hygienists
- ☑ First Name
- ☑ Middle Initial
- ✓ Last Name
- ✓ Provider ID Same as previous software
- ✓ SSN
- ✓ NPI Type 1
- ☑ DEA Number
- ✓ NPI Type 2
- Specialty
- ☑ Home Phone
- ☑ Active All convert as Yes
- ✓ Insurance ID's If available

### File Location:

?:\softdent\ or ?:\program files\softdent

#### Files Needed

?:\Softdent\\*.\* excluding Images folder Need software and license disks if available.





## Disclaimer:

The success of the conversion is largely based on the data provided. Please be aware that not all data will be transferred. Information that is incorrect or corrupt in your previous system will not be corrected by the conversion. Therefore, some information will need to be manually entered. Verification of conversion data is dependent on supplied fax documents by end user.

#### **Duplicate Patients:**

Some Practice Management software will allow entry of patients and other information multiple times without warning of duplication. Due to the nature of the database conversion process, there are some items that you should review on the conversion evaluation to identify this duplication. One such item is the duplication of Patient records. To assist you in locating duplicate patients, the XLDent™ Name and Address listing is provided during the evaluation process. Please contact your XLDent™ representative with any questions regarding this process. We look forward to helping you with a smooth transition to XLDent™.

### **Special Conversion Considerations:**

Conversions are in constant development, in the event you have questions about data being converted or require special consideration. Please contact your XLDent™ Representative.

### Items that do not convert

Specific areas that will not convert include, but are not limited to, the following:

- Periodontal Charting
- O Provider Accounts Receivable Distribution
- Payment Plans/Contract Balances
- Outstanding Insurance Claims
- Archival History
- Prescription Listing

- O Benefit Plans / Allowed Amounts

## **Notes on Conversions:**

- ➤ A/R report in Softdent automatically filters out CIL accounts XLDent<sup>™</sup> converts these and is included in the A/R report
- ➤ Softdent allows for service codes to have more than 5 characters as well as decimals. XLDent<sup>™</sup> allows only 5 digit service codes, therefore, when these codes are converted to XLDent<sup>™</sup>, we convert the first 5 valid characters for that code.
- Inactive accounts with balances should be reactivated or written off prior to final conversion. This will be determined at the time of preliminary conversion.
- Softdent records up to 4 guarantors. We only convert Guarantor 1.
- Appointments will convert with a defaulted prophy code. This can be manually changed after the conversion.





Below are some additional notes concerning some of the items that will or will not be converting.

#### **Patient ID**

A new patient identification number will be assigned for all patients. The patient id number in your previous system will not be converted.

#### Gender

When this is not converted or not entered into current system it will default to Male.

#### **Marital Status**

When this is not converted or not entered into current system it will default to Other.

### **Preferred Dentist**

When this is not converted all patients will be assigned to the default doctor.

## **First Visit Date**

When this is not converted or the patient does not have a first visit date, it will be assigned to the date of the conversion. This is done so the New Patient Report will be accurate for new patients entered into XLDent $^{\text{TM}}$ . This can be manually changed.

#### Recall Frequency

When this is not entered into current system it will default to 0. This will have to be manually updated after loading the converted database.

### Appointment Category on Appointment

When this is not converted the Appointment Category and Notes area will be blank. This can be manually updated after the conversion.

End of Month and End of Year will be processed during the conversion. You will be starting a new month and a new year after the conversion. You will want to maintain the End of Month and End of Year totals or reports from your previous system. At the end of the actual month and year, you will combine the totals from XLDent™ and the totals from your previous system to get an accurate Month to Date and Year to Date total.

If posting after conversion cutoff date in your existing practice management software, reports will be inaccurate for End of Month and End of Year due to duplicate entry.

Actual Data varies from dataset to dataset, visual representation may be different.