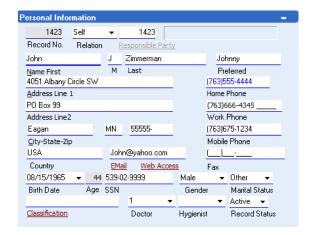


Patient Information:



- ☑ Patients grouped by responsible party
- ☑ First Name
- ✓ Last Name
- ☑ Middle Initial
- ✓ Preferred Name
- ✓ Address Line 1
- ☑ Address Line 2
- ☑ City
- ✓ State
- ✓ Zip
- ☑ Home Phone Number
- ✓ Work Phone Number (No extension)

- ✓ Marital Status
- ✓ Birth Date
- ☑ Patient SSN
- ☑ Doctor of Record
- Record Status

Financial Information:



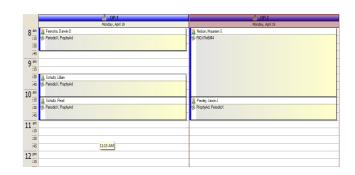
- Account Balances -- Aged accordingly based on patient primary doctor.
- ✓ Send Statement Defaults to Yes
- ☑ Charge Interest Defaults to Yes
- ✓ Send Dunning Defaults to Yes

HIPAA Forms and Treatment Information:



- ☑ First Visit Date
- ☑ Last Visit Date
- ✓ Last Recall Visit
- ☑ Recall Frequency Defaults to 6 months
- ✓ Next Recall Date Based on last recall visit date using recall frequency
- ☑ TPO Consent

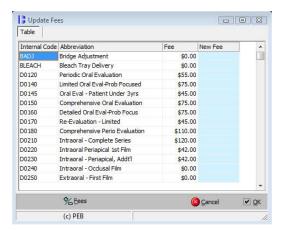
Appointment Book:



- ✓ Practice Appointments will convert to appropriate
- ☑ Assigned to Doctor in the XLDentTM Scheduler
- ✓ Patient Name
- ☑ Appointment Date
- ☑ Appointment Length
- ☑ Appointment Notes
- All Appointments convert with procedure codes if supplied. Operative appointments may need to be modified following conversion.



Fee Table:



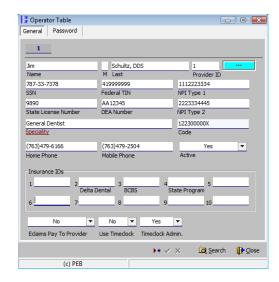
- Procedure Codes
 - Active ADA Codes
 - Base Code Abbreviation
- ✓ Primary Fee Schedule (Fee1 or Standard Fee in system)

Practice Information:



- ☑ Practice Demographic Information
- Clinic Name
- Clinic Address and Phone
- ✓ Clinic Logo

Operator Table:



- ☑ Provider Information for all Doctors and Hygienists
- ☑ First Name
- ✓ Middle Initial
- ✓ Last Name
- ✓ Provider ID Same as previous software
- ✓ SSN
- ✓ NPI Type 1
- ☑ DEA Number
- ✓ NPI Type 2
- ☑ Specialty
- ☑ Home Phone
- ☑ Active All convert as Yes
- ✓ Insurance ID's If available

File Location:

?:\ezdental\ or ?:\program files\ezdental

Files Needed

?:\ezdental*.* excluding Images folder

Need software and license disks if available.



Disclaimer:

The success of the conversion is largely based on the data provided. Please be aware that not all data will be transferred. Information that is incorrect or corrupt in your previous system will not be corrected by the conversion. Therefore, some information will need to be manually entered. Verification of conversion data is dependent on supplied fax documents by end user.

Special Conversion Considerations:

Conversions are in constant development. In the event you have questions about data being converted or require special consideration, please contact your XLDent™ Representative.

Items that do not convert:

Specific areas that will not convert include, but are not limited to, the following:

- Periodontal Charting
- Provider Accounts Receivable Distribution
- Payment Plans/Contract Balances
- Prescription Listing
- Patient Prescriptions
- Benefit Plans / Allowed Amounts

Notes on Conversions:

➤ Patient appointments — Not sure it will be linked to Patient Records or just Non-Patient Appointments. Thinking will be Non patient Appointments, but if we can link them we will.

Below are some notes concerning some of the items that will or will not be converting.

Patient ID

A new patient identification number will be assigned for all patients. The patient id number in your previous system will not be converted.

Gender

When this is not converted or not entered into current system it will default to Male.

Marital Status

When this is not converted or not entered into current system it will default to Other.

Responsible Party ID#

Responsible party is determined by 1st family number found during conversion process. Patients will need to be manually transferred to the correct Responsible Party after the conversion.

Preferred Dentist

When this is not converted all patients will be assigned to the default Doctor.

First Visit Date

When this is not converted or the patient does not have a first visit date, it will be assigned to the date of the conversion. This is done so the New Patient Report will be accurate for new patients entered into XLDenttm. This can be manually changed.

Appointment Category on Appointment

When this is not converted the Appointment Category and Notes area will be blank. This can be manually updated after the conversion.

End of Month and End of Year will be processed during the conversion. You will be starting a new month and a new year after the conversion. You will want to maintain the End of Month and End of Year totals or reports from your previous system. At the end of the actual month and year, you will combine the totals from XLDent™ and the totals from your previous system to get an accurate Month to Date and Year to Date total.

If posting after conversion cutoff date in your existing practice management software, reports will be inaccurate for End of Month and End of Year due to duplicate entry.

Actual Data varies from dataset to dataset, visual representation may be different.